CLARKE

SPARTA SKIRTED

Acrylic Tubs



Construction:

Clarke baths are constructed of the highest grade cast acrylic with fiberglass reinforced backing. Each tub features a pre-leveled base with supporting high density polyfoam blocks. The plumbing system on Clarke Hydrotherapy and Total Massage baths utilizes a smooth flex pvc & clamp system that limits water entrapment in the lines.

Every unit is performance tested with water prior to leaving the factory

Certification:

Meets or exceeds the following specifications:

IAPMO & ETL







Notes:

- This product comes complete with installation, operating care and maintenance instructions.
- Electrical specifications: 120V, 20 Amp, GFCI protected circuit for pump and/or blower Optional heater must be installed on its own dedicated 120V, 20 AMP, GFCI protected circuit.
- All dimensions and specifications are nominal and may vary +/- ¼". Use actual products for accuracy in critical situations.
- All Clarke baths feature a 2-Year limited warranty

Base Model #:_____PSK(R or L)*

Features:

Basic (T):

- · Constructed of high-gloss acrylic
- Available in White, Biscuit, Light Grey, Bone, or Black
- Textured slip resistant floor
- Pre leveled base
- Integral water barrier (on three sides for alcove installation)
- Integral Skirt
- Water capacity to overflow: *

Hydrotherapy(W):

- 7.5 Amp/1.4 HP pump/motor
- Air on/off switch
- Safety suction & Hidden air induction valves
- 7 fully adjustable hydro jets
- · 1 massage lower lumbar jet
- Minimum operating water capacity: 52 gal.

Air Massage(A):

- · 1 HP blower with 200 W heating element
- Multi-Speed with 3 button control
- 20 min delay purge cycle
- Escutcheons at each air channel hole for added sanitation.

Factory Installed Options:

- Factory installed in-line bath heater (works with jets only)
- · Satin nickel or polished chrome jet trim
- Chromatherapy soothing light package with 3 L.E.D. lights and control panel
- Mood light with single light and single on/off air switch

*see next page for specifications & base model numbers

CLARKE

SPARTA SKIRTED

(H)

19 1/4"

19 1/2"

19 1/4"

19 1/2"

OVERFLOW

(0)

16 1/2"

16 1/2"

16 1/2"

16 1/2"

CAPACITY TO

OVERFLOW

60

62

64

65

Specifications:

Base Models:

PRODUCT

(Right or Left) 3060PSK

3260PSK

3066PSK

3266PSK

LENGTH (L)

59 34"

59 ¾"

66"

66"

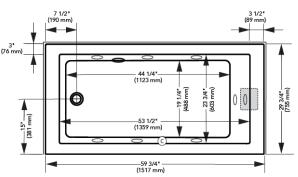
(W)

29 ¾"

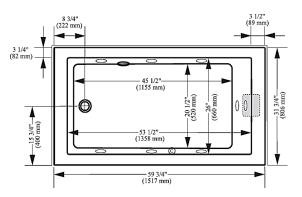
31 ¾"

29 ¾"

31 ¾"

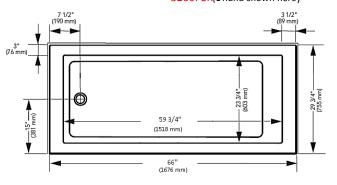


3060PSK(L hand shown here)

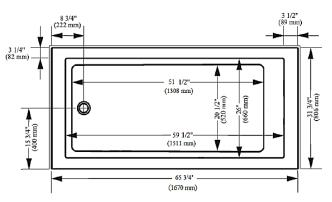


The Beight And Start Height Start Start Height Start Start Height Start Start

3260PSK(L hand shown here)



3066PSK(L hand shown here)



3266PSK(L hand shown here)