Features

Solid brass construction

- **Tub and Shower Trim** (less tub spout or showerhead, arm & flange)
- Face plate with ADA compliant contemporary lever handle and diverter pull-knob
- ADA compliant contemporary lever handle assembly for control valve
- Intended for use with Newport Brass rough valve(s) as specified (Required Accessory)

Codes / Standards Compliance

Meets or exceeds the following at date of manufacture:

- ASME A112.18.1/CSA B125.1
- IAPMO/cUPC
- IPC
- ADA
- ICC/ANSI A117.1
- ASSE 1016
- All applicable US Federal and State material regulations

Colors / Finishes

- 10B: Oil Rubbed Bronze
- 15: Polished Nickel
- 15S: Satin Nickel PVD
- 26: Polished Chrome
- Other: Refer to the Newport Brass catalog for additional color/finish options.

Specified Model

Model	Description	Colors Finishes	
5-2042BP	Tub and Shower Trim (less tub spout or showerhead, arm & flange)	10B 15 15S 26 Other	
3-368	Diverter/Flow Control Trim	10B 15 15S 26 Other	

Required Accessory

Application	Tub & Shower Valve (Choose One)		Control Valve (Optional)
Description	BP w/Diverter	BP w/Diverter	Diverter (3/4 Port)
Inlet/Outlet Size	1/2″	1/2″	1/2″
Part Number	1-595	1-685	1-617
Image			

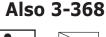
Product Specification: Add "Color / Finish" suffix to Model number, below.

The single-control Tub and Shower Trim (less tub spout, showerhead, arm & flange) shall be made of solid brass construction. Tub and Shower Trim shall include faceplate with ADA compliant handle and diverter pull-knob. Shower System Control Valve Trim(s) (Escutcheon/Handle) shall be ADA compliant when used with specified Shower System Control Valve. Tub and Shower Trim (less tub spout, showerhead, arm & flange) shall be Newport Brass Model 5-2042BP/____ and single-control Tub and Shower rough valve shall be Newport Brass Model 1-____. [Optional Shower System Control Valve Trim (Escutcheon/Handle) shall be 3-368/_____ and Shower System Control Valve shall be 1-617].










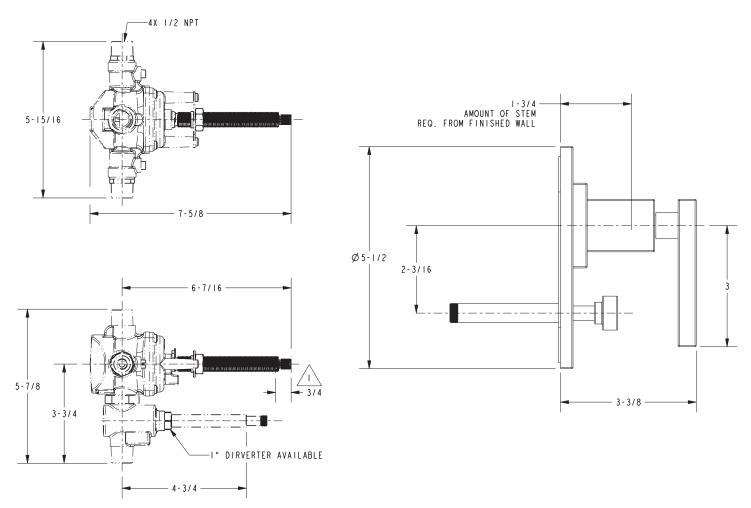
SECANT

5-2042BP

5-2042BP

PRODUCT DIMENSIONS (Units are in inches)





Secant Tub and Shower Trim **5-2042BP**



t: 949.417.5207 | www.newportbrass.com ©2016 Brasstech, Inc.

Page 2 of 2 Spec_5-2042BP